Contents lists available at Science-Gate



International Journal of Advanced and Applied Sciences

Journal homepage: http://www.science-gate.com/IJAAS.html

Assessing higher education students' perception towards their engagement in pedagogical STEM approach





Abdirahman Ibrahim Abdi ¹, *, Abukar Mukhtar Omar ¹, Abdikarim Osman Mahdi ¹, Mohamed Ali Osman ¹, Constance Asiimwe ²

¹Faculty of Education, SIMAD University, Mogadishu, Somalia ²College of Education and External Studies, Makerere University, Kampala, Uganda

ARTICLE INFO

Article history: Received 3 September 2023 Received in revised form 6 January 2024 Accepted 30 January 2024

Keywords: Higher education STEM Pedagogy Student

ABSTRACT

This study focuses on evaluating university students' views on their involvement in STEM (science, technology, engineering, and mathematics) teaching methods. The aim was to explore the various factors that affect students' participation in these educational approaches. The research looked at how teaching methods, the use of technology, teamwork, interaction, motivation, and interest all play a role in engaging students with STEM education. Using a descriptive, cross-sectional study design, data were gathered from an online survey completed by 321 senior students from four universities in Mogadishu, selected through a non-random purposive sampling method. The data were analyzed using Smart PLS-4's structural equation modeling (SEM) and SPSS 22.0 software. The results showed significant links between teaching methods, technology use, teamwork, interaction, motivation, interest, and student involvement in STEM education. The study disproved the initial hypotheses (H1, H2, and H3) with p-values of 0.006, 0.000, and 0.000, each below the standard threshold of 0.05. Based on these findings, the researchers suggest improving teaching methods, technology use, teamwork, interaction, motivation, and interest to boost student involvement in STEM education. These results are expected to help shape future STEM education strategies and offer important information for educators and policymakers to improve university settings and teaching methods to further increase student involvement in STEM subjects.

© 2024 The Authors. Published by IASE. This is an open access article under the CC BY-NC-ND license (http://creativecommons.org/licenses/by-nc-nd/4.0/).

1. Introduction

STEM (science, technology, engineering, and mathematics) education refers to teaching and learning in science, technology, engineering, and mathematics, which usually comprises educational activities across all grade levels, from pre-school to post-doctoral, and in both formal and informal classroom settings (Kennedy and Odell, 2014). STEM education adopts an essential function: To provide students with the required skills and knowledge to meet the rapidly changing requirements of the contemporary workforce (Fairhurst et al., 2023). In this dynamic landscape, it is imperative to understand Somali higher education students'

* Corresponding Author.

Email Address: abdirahmanibrahim@simad.edu.so (A. I. Abdi) https://doi.org/10.21833/ijaas.2024.02.018

Corresponding author's ORCID profile:

https://orcid.org/0009-0004-2935-7510

2313-626X/© 2024 The Authors. Published by IASE. This is an open access article under the CC BY-NC-ND license (http://creativecommons.org/licenses/by-nc-nd/4.0/) unique challenges and opportunities in their engagement with pedagogical STEM approaches.

To effectively engage students in STEM learning, instructors must employ various pedagogical approaches and teaching strategies that encourage active learning, critical thinking, problem-solving, and collaboration (Fairhurst et al., 2023). However, this becomes even more critical in the context of Somali higher education, given the specific challenges within the region that need to be considered. Some challenges to implementing effectively engaging STEM education include limited access to resources and equipment, inadequate infrastructure, and a shortage of qualified STEM educators. Thus, a pressing need exists to explore how higher education students in Somalia perceive their engagement in pedagogical STEM approaches. This research aims to assess higher education students' perceptions of their engagement in a pedagogical STEM approach, focusing on teaching strategies, technology integration, collaboration, interaction, motivation, and interest in STEM. The researchers proposed three hypotheses.

H1: Employing appropriate teaching strategies significantly impacts students' engagement in the pedagogical STEM approach.

H2: Technology integration significantly impacts students' engagement in the pedagogical STEM approach.

H3: Collaboration, interaction, motivation, and interest have a significant impact on students' engagement in the pedagogical STEM approach.

The authors constructed the research model shown in Fig. 1, which illustrates the relationship between the independent variable (teaching strategies, technology integration, collaboration, interaction, motivation, and interest) and the dependent variable (students' engagement in the pedagogical STEM approach).

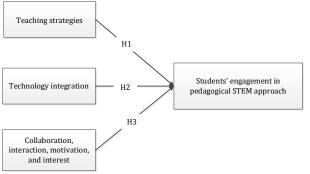


Fig. 1: Proposed research model

2. Literature review

2.1. Teaching strategies in STEM education

Effective teaching strategies are essential for engaging students in STEM education (Fairhurst et al., 2023). Traditional lecture-based teaching has limitations in promoting student engagement and active participation (Alaagib et al., 2019). As a result, educators have implemented inventive approaches such as inquiry-based learning, problem-based learning, project-based learning, and hands-on activities in STEM education (Amerstorfer and Münster-Kistner, 2021; Lin and Tsai, 2021). These strategies inspire students to explore real-world problems, apply scientific principles, and work collaboratively to find solutions.

Inquiry-based learning is an approach that involves posing questions, problems, or scenarios that require students to investigate and explore to find answers (Heindl, 2019). It encourages students to develop critical thinking, problem-solving, and scientific inquiry skills (Attard et al., 2021).

Problem-based learning is another strategy that promotes active engagement in STEM. In this approach, students are presented with authentic, real-world problems or challenges that require them to apply their knowledge and skills to find solutions (Amerstorfer and Münster-Kistner, 2021). By working collaboratively in groups, students deepen their understanding of STEM concepts and develop essential skills such as teamwork, communication, and creativity. Problem-based learning encourages students to think critically, make connections between different STEM disciplines, and develop practical problem-solving abilities (Smith et al., 2022).

Project-based learning is a teaching strategy involving students in extended, hands-on projects integrating multiple STEM disciplines. Students work on open-ended projects that require them to identify problems, propose solutions, and engage in prototype design, construction, and testing (Guo et al., 2020). Project-based learning allows students to apply their knowledge in authentic contexts, develop research and presentation skills, and experience the iterative nature of the engineering and design process (Shekar, 2014). This strategy fosters creativity, innovation, and a deep understanding of STEM concepts.

In addition to these specific strategies, hands-on activities play a crucial role in STEM education. Providing students with opportunities to engage in practical experiments, simulations, and manipulative tasks allows them to explore concepts and develop a concrete understanding of abstract ideas (Lin and Tsai, 2021). Hands-on activities can range from laboratory experiments to building models or conducting fieldwork. These activities promote student engagement, curiosity, and a deeper appreciation for the practical applications of STEM subjects.

Effective teaching strategies in STEM education move away from passive learning and prioritize active engagement, problem-solving, and collaboration.

2.2. Technology integration in STEM education

Technology is essential in enhancing STEM education by providing tools and resources that facilitate interactive and immersive learning experiences (Yang and Baldwin, 2020). Integration of technology, such as virtual simulations, computer modeling, data analysis software, and educational apps, can help students visualize abstract concepts, conduct virtual experiments, and engage in authentic scientific practices (Ali et al., 2022). Technology in STEM classrooms also fosters digital literacy and prepares students for the digital-age workforce (Baterna et al., 2020).

One significant advantage of integrating technology into STEM education is its ability to enable visualization of abstract concepts. Many STEM subjects involve complex and abstract ideas that can be challenging for students to comprehend solely through traditional teaching methods. However, technology offers visual representations, simulations, and interactive models to help students grasp these concepts more easily (Baterna et al., 2020). Another valuable aspect of technology integration in STEM is its capacity to facilitate virtual experiments and data analysis. Students can use computer modeling and simulation software to conduct experiments that might otherwise be impractical or unsafe in a traditional laboratory setting. These virtual experiments enable students to apply scientific methods, test hypotheses, and analyze data hands-on and risk-freely (Ali et al., 2022). By engaging in these virtual experiments, students can develop their scientific inquiry skills, learn how to collect and interpret data, and better understand the scientific process (Hamed and Aljanazrah, 2020). In conclusion, integrating technology in STEM education provides numerous advantages for students and educators.

2.3. Collaboration, interaction, motivation, and interest in STEM education

Collaboration and interaction among students are crucial aspects of STEM education. Collaborative environments learning promote teamwork, communication, and the exchange of ideas (Wang et al., 2022). When students work together on STEM projects, they develop problem-solving and criticalthinking skills, learn from each other's perspectives, and experience the social aspect of scientific inquiry (Chen et al., 2019). Moreover, fostering students' motivation and interest in STEM subjects is vital to sustain their engagement and encourage long-term learning. Collaboration promotes teamwork skills, which are essential in STEM fields. By engaging in collaborative STEM projects, students learn how to communicate effectively, delegate tasks, and leverage the strengths of their peers to achieve common goals (Hamed and Aljanazrah, 2020). These experiences cultivate crucial teamwork and collaboration skills to serve them well in their future STEM careers.

In addition to collaboration and interaction, fostering students' motivation and interest in STEM subjects is essential to sustain their engagement and encourage long-term learning (Bayanova et al., 2023). Educators can enhance students' motivation and interest in STEM by incorporating various strategies, and one approach is to make connections between STEM subjects and real-world applications (Roberts et al., 2018).

In conclusion, collaboration, interaction, motivation, and interest are crucial components of effective STEM education. By promoting collaborative learning environments, educators can cultivate teamwork, communication, and criticalthinking skills in students.

2.4. Student engagement in the pedagogical STEM approach

Engagement refers to students' involvement, interest, and active participation in the learning process (Bayanova et al., 2023). In STEM education, student engagement encompasses their willingness to explore STEM topics, interest in pursuing STEM careers, and overall enthusiasm for STEM teaching (Struyf et al., 2019).

Educators can employ various pedagogical approaches to foster student engagement in STEM

(Holmes et al., 2021). Creating hands-on and inquirybased learning opportunities allows students to actively explore STEM concepts and engage in problem-solving activities (Yang and Baldwin, 2020). Additionally, incorporating technology, multimedia, and interactive tools in STEM instruction can increase students' engagement by making the learning experience more interactive and dynamic (Kärkkäinen and Vincent-Lancrin, 2013).

Furthermore, promoting a supportive and inclusive learning environment is crucial for student engagement in STEM (Fairhurst et al., 2023). Encouraging collaboration, peer interaction, and open discussions allows students to learn from each other, share their perspectives, develop a sense of belonging, and enhance their active engagement in STEM subjects (Kärkkäinen and Vincent-Lancrin, 2013). High levels of engagement in STEM are associated with improved academic performance, increased retention rates, and enhanced problemsolving abilities (Kazu and Kurtoglu Yalcin, 2021).

Engaged students in STEM demonstrate a willingness to explore and investigate STEM topics. They actively seek opportunities to learn and discover new knowledge in these fields. They are curious about the world and intrinsically motivated to understand how things work. This curiositydriven approach encourages students to ask questions, conduct research, and engage in hands-on activities, fostering a deeper understanding of STEM concepts and principles (Borg Preca et al., 2023). Moreover, high levels of engagement in STEM education are closely linked to students' interest in pursuing STEM careers (Rivera and Li, 2020). By examining the impact of teaching strategies, technology integration, collaboration, interaction, motivation, and interest on students' engagement, this study seeks to identify effective practices and recommendations for promoting meaningful STEM learning experiences.

3. Research method

3.1. Participants and sample

In Mogadishu, Somalia, a survey was conducted involving both private and public universities using a pre-tested questionnaire. This investigation utilized a non-probability sampling technique known as purposive sampling, as outlined by Creswell and Creswell (2017). The study targeted senior students from a range of faculties at various universities in Mogadishu who voluntarily consented to participate. A total of 321 questionnaires were distributed to four prestigious universities in Mogadishu, and all 321 questionnaires were completed appropriately.

3.2. Data analysis

The collected data were subjected to quantitative analysis utilizing SmartPLS-4 for Structural Equation Modeling (SEM) and SPSS 22.0. Construct validity was employed as a means of validating the instrument. To assess the research model as depicted in Fig. 1, data analysis was performed using the Partial Least Squares (PLS) method, with the analysis conducted using the Smart PLS 4.0 software package for this specific purpose. This software can manage non-normal data and provide a complete solution for models (Hair et al., 2020). This was also influenced by the small sample size, which can affect the activity aspects of SEM. For example, when employing PLS-SEM to model estimation, the sample size is typically much smaller, regardless of whether the model is complex (Bagozzi and Yi, 2012). To analyze data and evaluate the research model, Smart PLS software application V3.2.7 was utilized. In this study, the measurement and structural models were estimated based on the validation and verification of the research model. Construct validity (convergent and discriminant validity) was examined to evaluate the measurement model. Convergent validity was used to evaluate three standard conditions of validity, namely internal consistency (Composite Reliability CR), indicator reliability (indicator factor loadings), and convergent validity (AVE) (Bagozzi and Yi, 2012). According to recommendations, indicator loadings should exceed 0.5, CR should

exceed the minimum of 0.7 (Henseler et al., 2016), and the AVE of each construct should account for more than 50 percent of the variance (Fornell and Larcker, 1981). Due to the low value of their scales, a few items were omitted from this validation procedure when validating the Composite Reliability's values or when the factor loadings were weak, with loadings of less than 0.5. The reliability analysis is complete when the CR exceeds the minimum of 0.70 (Hair et al., 2011).

4. Results and discussion

4.1. Demographics of respondents

The respondents' characteristics are listed in Table 1. Males (71.1 %) were marginally higher than females (29.9 %), reflecting the gender ratio of students in Somali higher education institutions. The majority of respondents (48.6%) were aged 24 to 26. This is because, over the past few years, many secondary school students have enrolled in colleges and universities. Approximately 81.3% of students major in science.

Variable	Response category	Frequency	Percent (%)
Gender	Female	96	29.9
	Male	225	71.1
Age	21-23 years	90	28.0
	24-26 years	156	48.6
	27+ years	75	23.4
Specialization	Arts	60	18.7
	Science	261	81.3
Institution	SIMAD University	117	36.4
	Somalia International University	45	14
	University Somalia	51	15.9
	Zamzam University	108	33.6

4.2. Assessment of measurement model

The measurement model was subjected to analyses of convergent and discriminant validity. Based on the outcome of the data analysis, convergent validity was attained, as evidenced by the factor loadings of the items, which displayed loadings greater than 0.60. Cronbach's Alpha and Composite Reliability were used to assess Construct Reliability. Each study construct's Cronbach's Alpha exceeded the minimum threshold of 0.70 (Henseler et al., 2016). Composite reliabilities ranged between 0.850 and 0.890, exceeding the 0.70 threshold (Henseler et al., 2016).

Consequently, construct reliability was established for each study construct. Using the Average Variance extracted, the convergence validity of scale items was estimated as the average varianceextracted values exceeded the 0.50 threshold (Fornell and Larcker, 1981). Therefore, the scales utilized in this investigation possess the necessary convergent validity. Table 2 and Fig. 2 provide an overview of the results of the analyses.

According to Hair et al. (2011), discriminant validity is the degree to which a construct is empirically distinct from other constructs (Table 3). The authors highlighted three techniques for assessing discriminant validity: (1) The Fornell and Larcker (1981) criterion, (2) Cross-Loadings, and (3) the Heterotrait-Monotrait Ratio (HTMT), which serves as a new criterion for assessing discriminant validity, according to Hair et al. (2014) HTMT was able to identify the possibility of discriminants among the correlations (values) of indicators across constructs. There is a concern with the discriminant validity if values for HTMT are close to 1. Some investigations suggested a threshold of 0.868 (Hair et al., 2014), whereas other authors proposed a value of 0.90 (Gold et al., 2001).

The structural model is estimated using partial least squares (PLS) V3. The structural model is the second step of SEM, which covers the model's predictive capabilities through R2, which values the goodness of fit model and helps in knowing the relationships among hypothetical constructs. If the outer model (measurement model) is reliable, a valid assessment permits an evaluation of the inner path model's (structural model) estimates. The bootstrapping procedure was used to examine the path coefficients, T-statistics, and significance values by employing 5000 subsamples (Hair et al., 2017).

When the absolute value of t is more significant than 1.96, the significance level should be 0.05. Table 4 presents the results of the research hypothesis tested.

Construct	Item	Factor loading	Cronbach's alpha (α)	Composite reliability (CR)	The average variance extracted (AVE)	
Teaching strategies	TS1	0.826			0.914	
	TS2	0.868				
	TS3	0.857	0.882	0.890		
	TS4	0.841				
	TS5	0.728				
Technology integration	TI1	0.820	0.863	0.867	0.907	
	TI2	0.819				
	TI3	0.858	0.005			
	TI4	0.869				
Collaboration,	CIMI1	0.810				
interaction,	CIMI2	0.780				
motivation, and	CIMI3	0.741	0.845	0.850	0.890	
interest	CIMI4	0.787				
	CIMI5	0.808				
	SEPS1	0.817				
Students of	SEPS2	0.737				
engagement in pedagogical STEM	SEPS3	0.723	0.863	0.867	0.907	
	SEPS4	0.792				
	SEPS5	0.772				

TS: Teaching strategy; TI: Technology integration; CIMI: Collaboration, interaction, motivation, and interest; SEPS: Students' engagement in pedagogical STEM

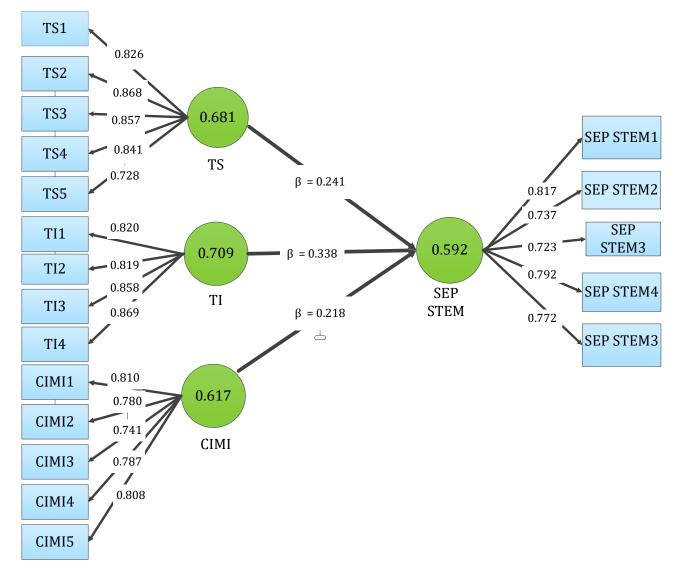


Fig. 2: Results of path analysis

Table 3: Discriminant validity using Heterotrait-Monotrait ratio (HTMT) CIMI ΤI TS SEPS CIMI SEPS 0.612 ΤI 0.619 0.734 0.591 0.699 TS 0.868

TS: Teaching strategy; TI: Technology integration; CIMI: Collaboration, interaction, motivation, and interest; SEPS: Students' engagement in pedagogical STEM

4.3. Hypothesis test

As the significance threshold, researchers used p=0.05. The three hypotheses have been confirmed

based on the values of the standardized path coefficients presented in Table 4 and Fig. 3. Using the bootstrap procedure, the output of a structural model was obtained. The path coefficient in PLS-SEM serves as a standardized regression coefficient (beta) to evaluate the structural model and hypothesis. It emphasizes the direct relationship between an independent variable and a dependent variable. The bootstrapping method was applied to 5000 subsamples to determine the applicability of path coefficients. Significant relationships satisfy the path-coefficient condition and have a p-value less than 0.05.

Table 4: Summary of hypothesis testing							
Hypothesis	Path	(β)	T-V	P-V	Results		
H1	TS -> SEPS	0.241	2.724	0.006	Supported		
H2	TI -> SEPS	0.338	3.675	0.000	Supported		
Н3	CIMI -> SEPS	0.218	2.751	0.006	Supported		

TS: Teaching strategy; TI: Technology integration; CIMI: Collaboration, interaction, motivation, and interest; SEPS: Students' engagement in pedagogical STEM

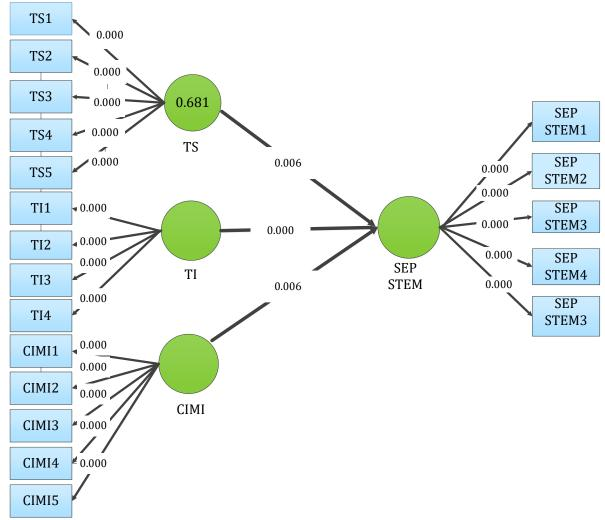


Fig. 3: Test of path analysis

The interpretation of p-value, t-statistics, path coefficient, and 5% significance level are shown in Table 4 and Fig. 3. This study provided general support for three hypotheses. The finding that the TS of Employing an appropriate teaching strategy substantially affects students' engagement in pedagogical STEM approach SEPS supports Hypothesis 1 (β =0.241, t-statistic=2.724, p=0.006).

In this case, TI significantly impacts students' engagement in the pedagogical STEM approach. SEPS supports Hypothesis 2. TI (β =0.338, t-statistic=3.675, p=0.000) and Hypothesis 3 are supported by the finding that the CIMI of Collaboration, interaction, motivation, and interest has a substantial impact on students' engagement in pedagogical STEM approach SEPS (β =0.241, t-

statistic=2.724, p=0.006). As all p-values are less than 0.05, the H1, H2, and H3 hypotheses are deemed valid.

4.4. Discussion

This study aimed to determine the primary factors influencing higher education students' perceptions of their engagement in pedagogical STEM approaches in Mogadishu, Somalia. As mentioned, the presented hypotheses were examined using SEM analysis. As depicted in Fig. 2, the results of this study confirmed and demonstrated the significance of three hypotheses: Teaching Strategy (TS) (H1), Technology Integration (TI) (H2), and Collaboration, interaction, motivation, and Interest (CIMI) (H3). The findings confirmed all hypotheses.

According to the statistical calculation summarized in Table 4, employing appropriate teaching strategies in higher education significantly positively affects student engagement in STEM pedagogy. The T-statistics value of 2.724 and the Pvalues value of 0.006 indicate that the significance level is less than 0.05. This indicates that the first hypothesis (H1) is accepted, as this case is consistent with prior research findings (Bhargava and Pathy, 2014). Therefore, teaching strategies in higher education have a significant positive effect on student engagement in STEM pedagogy. Based on the statistical calculation summarized in Table 4, it is possible to conclude that Technology integration expectations are significant predictors of student engagement in STEM pedagogical approaches. The T-Statistics value of 3.675 and the P-Values value of 0.000, which is less than 0.05, demonstrate this. The second hypothesis (H2) is therefore adopted. This study's conclusion corroborates the findings of the previous investigation by Kazi and Akhlaq (2017) and Shohel and Banks (2012). The expectations for technology integration are significant predictors of student engagement in STEM pedagogical approaches. Based on the statistical calculation summarized in Table 4, it can be concluded that collaboration, interaction, motivation, and interest expectations are strong predictors of student engagement in STEM pedagogical approaches. The T-Statistics value of 2.75 and the P-Values value of 0.006, which is less than 0.05, demonstrate this.

Consequently, the third hypothesis (H3) is adopted. This study's conclusion corroborates the findings of the previous investigation by Kazi and Akhlaq (2017) and Shohel and Banks (2012). Collaboration, interaction, motivation, and interest expectations significantly predict students' STEM pedagogical engagement.

This study has notable implications for advancing STEM education, underscoring the pivotal roles played by teaching strategies, technology integration, and collaborative motivational elements in enhancing student engagement in STEM pedagogy. These findings stress the significance of tailoring educational approaches to foster active participation in STEM subjects, thus contributing to the overall quality of STEM education.

The study's limitation lies in its regional specificity, focusing only on the students of higher education institutions in Mogadishu. Future research should encompass various regions within the country to mitigate this limitation and gain a more comprehensive understanding of students' perceptions towards their engagement in the pedagogical STEM approach.

5. Conclusions

The purpose of the present study was to investigate the effect of teaching strategies. technology integration, collaboration, interaction, motivation, and interest on students' engagement in STEM pedagogical approaches. The results indicated that the teaching strategies of Higher Education, Technology integration and Collaboration, interaction, motivation, and interest are essential predictors of attitudes regarding the influence of the STEM pedagogical approach on students' engagement. The results are consistent with prior research indicating that these three dimensions are most important predictors of the student engagement in STEM pedagogical approaches. Consequently, the relational model generated and supported by PLS analysis is amenable to further investigation utilizing other constructs. The research is conducted exclusively at Mogadishu higher education, limiting our findings' generalizability. Different regions may yield different results, so further research in diverse settings is warranted to validate the robustness of our conclusions. Additionally, our study focused on a specific set of factors, as well as other variables or contextual elements that may influence student engagement in STEM pedagogical approaches. Future research should consider a broader range of factors and settings.

To enhance student engagement in pedagogical STEM, we recommend diversifying teaching methods, incorporating technology, promoting collaboration, motivating students through tailored curricula, improving educational facilities, and focusing on teacher training and development. When taken together by educators and policymakers, these actions can strengthen STEM education, leading to increased student engagement and success in these critical fields.

Acknowledgment

The authors thank the Center of Research and Development of SIMAD University for funding this study under the Research Grant Scheme (Revitalizing stem education in post-conflict Somalia: the role of higher education in developing hands-on and experiential learning opportunities) with Grant No: SU-STEM-2023-005. The authors also thank all the respondents of this research.

Compliance with ethical standards

Conflict of interest

The author(s) declared no potential conflicts of interest with respect to the research, authorship, and/or publication of this article.

References

- Alaagib NA, Musa OA, and Saeed AM (2019). Comparison of the effectiveness of lectures based on problems and traditional lectures in physiology teaching in Sudan. BMC Medical Education, 19: 365. https://doi.org/10.1186/s12909-019-1799-0 PMid:31547817 PMCid:PMC6757398
- Ali N, Ullah S, and Khan D (2022). Interactive laboratories for science education: A subjective study and systematic literature review. Multimodal Technologies and Interaction, 6(10): 85. https://doi.org/10.3390/mti6100085
- Amerstorfer CM and Münster-Kistner CFV (2021). Student perceptions of academic engagement and student-teacher relationships in problem-based learning. Frontiers in Psychology, 12: 713057. https://doi.org/10.3389/fpsyg.2021.713057 PMid:34777094 PMCid:PMC8580851
- Attard C, Berger N, and Mackenzie E (2021). The positive influence of inquiry-based learning teacher professional learning and industry partnerships on student engagement with STEM. Frontiers in Education, 6: 693221. https://doi.org/10.3389/feduc.2021.693221
- Bagozzi RP and Yi Y (2012). Specification, evaluation, and interpretation of structural equation models. Journal of the Academy of Marketing Science, 40: 8-34. https://doi.org/10.1007/s11747-011-0278-x
- Baterna HB, Mina TDG, and Rogayan Jr DV (2020). Digital literacy of STEM senior high school students: Basis for enhancement program. International Journal of Technology in Education, 3(2): 105-117. https://doi.org/10.46328/ijte.v3i2.28
- Bayanova AR, Orekhovskaya NA, Sokolova NL, Shaleeva EF, Knyazeva SA, and Budkevich RL (2023). Exploring the role of motivation in STEM education: A systematic review. Eurasia Journal of Mathematics, Science and Technology Education, 19(4): em2250. https://doi.org/10.29333/ejmste/13086
- Bhargava A and Pathy MK (2014). Attitude of student teachers towards teaching profession. Turkish Online Journal of Distance Education, 15(3): 27-36. https://doi.org/10.17718/tojde.15072
- Borg Preca C, Baldacchino L, Briguglio M, and Mangion M (2023). Are STEM students creative thinkers? Journal of Intelligence, 11(6): 106. https://doi.org/10.3390/jintelligence11060106 PMid:37367508 PMCid:PMC10301799
- Chen L, Yoshimatsu N, Goda Y, Okubo F, Taniguchi Y, Oi M, and Yamada M (2019). Direction of collaborative problem solvingbased STEM learning by learning analytics approach. Research and Practice in Technology Enhanced Learning, 14: 24. https://doi.org/10.1186/s41039-019-0119-y
- Creswell JW and Creswell JD (2017). Research design: Qualitative, quantitative, and mixed methods approaches. SAGE Publications, Thousand Oaks, USA.
- Fairhurst N, Koul R, and Sheffield R (2023). Students' perceptions of their STEM learning environment. Learning Environments Research, 26: 977–998. https://doi.org/10.1007/s10984-023-09463-z PMid:37360385 PMCid:PMC10096099
- Fornell C and Larcker DF (1981). Structural equation models with unobservable variables and measurement error: Algebra and

statistics. Journal of Marketing Research, 18(3): 382-388. https://doi.org/10.1177/002224378101800313

- Gold AH, Malhotra A, and Segars AH (2001). Knowledge management: An organizational capabilities perspective. Journal of Management Information Systems, 18(1): 185-214. https://doi.org/10.1080/07421222.2001.11045669
- Guo P, Saab N, Post LS, and Admiraal W (2020). A review of project-based learning in higher education: Student outcomes and measures. International Journal of Educational Research, 102: 101586. https://doi.org/10.1016/j.ijer.2020.101586
- Hair JF, Howard MC, and Nitzl C (2020). Assessing measurement model quality in PLS-SEM using confirmatory composite analysis. Journal of Business Research, 109: 101-110. https://doi.org/10.1016/j.jbusres.2019.11.069
- Hair JF, Matthews LM, Matthews RL, and Sarstedt M (2017). PLS-SEM or CB-SEM: Updated guidelines on which method to use. International Journal of Multivariate Data Analysis, 1(2): 107-123. https://doi.org/10.1504/IJMDA.2017.10008574
- Hair JF, Ringle CM, and Sarstedt M (2011). PLS-SEM: Indeed a silver bullet. Journal of Marketing Theory and Practice, 19(2): 139-152. https://doi.org/10.2753/MTP1069-6679190202
- Hair JF, Sarstedt M, Hopkins L, and Kuppelwieser VG (2014). Partial least squares structural equation modeling (PLS-SEM): An emerging tool in business research. European Business Review, 26(2): 106-121. https://doi.org/10.1108/EBR-10-2013-0128
- Hamed G and Aljanazrah A (2020). The effectiveness of using virtual experiments on students' learning in the general physics lab. Journal of Information Technology Education: Research, 19: 977-996. https://doi.org/10.28945/4668
- Heindl M (2019). Inquiry-based learning and the pre-requisite for its use in science at school: A meta-analysis. Journal of Pedagogical Research, 3(2): 52-61. https://doi.org/10.33902/JPR.2019254160
- Henseler J, Hubona G, and Ray PA (2016). Using PLS path modeling in new technology research: Updated guidelines. Industrial Management and Data Systems, 116(1): 2-20. https://doi.org/10.1108/IMDS-09-2015-0382
- Holmes K, Mackenzie E, Berger N, and Walker M (2021). Linking K-12 STEM pedagogy to local contexts: A scoping review of benefits and limitations. Frontiers in Education, 6: 693808. https://doi.org/10.3389/feduc.2021.693808
- Kärkkäinen K and Vincent-Lancrin S (2013). Sparking innovation in STEM education with technology and collaboration: A case study of the HP catalyst initiative. OECD Education Working Papers, Organisation for Economic Cooperation and Development, Paris, France.
- Kazi AS and Akhlaq A (2017). Factors affecting students' career choice. Journal of Research and Reflections in Education, 2(2): 187-196.
- Kazu IY and Kurtoglu Yalcin C (2021). The effect of stem education on academic performance: A meta-analysis study. Turkish Online Journal of Educational Technology-TOJET, 20(4): 101-116.
- Kennedy TJ and Odell MR (2014). Engaging students in STEM education. Science Education International, 25(3): 246-258.
- Lin CL and Tsai CY (2021). The effect of a pedagogical STEAM model on students' project competence and learning motivation. Journal of Science Education and Technology, 30(1): 112-124. https://doi.org/10.1007/s10956-020-09885-x
- Rivera H and Li JT (2020). Potential factors to enhance students' STEM college learning and career orientation. Frontiers in Education, 5: 25. https://doi.org/10.3389/feduc.2020.00025
- Roberts T, Jackson C, Mohr-Schroeder MJ, Bush SB, Maiorca C, Cavalcanti M, and Cremeans C (2018). Students' perceptions of STEM learning after participating in a summer informal

learning experience. International Journal of STEM Education, 5:35. https://doi.org/10.1186/s40594-018-0133-4

PMid:30631725 PMCid:PMC6310427

- Shekar A (2014). Project-based learning in engineering design education: Sharing best practices. In the ASEE Annual Conference and Exposition, Indianapolis, Indiana, USA: 24.1016.1-24.1016.18.
- Shohel MMC and Banks F (2012). School-based teachers' professional development through technology-enhanced learning in Bangladesh. Teacher Development, 16(1): 25-42. https://doi.org/10.1080/13664530.2012.668103
- Smith K, Maynard N, Berry A, Stephenson T, Spiteri T, Corrigan D, and Smith T (2022). Principles of problem-based learning (PBL) in STEM education: Using expert wisdom and research

to frame educational practice. Education Sciences, 12(10): 728. https://doi.org/10.3390/educsci12100728

- Struyf A, De Loof H, Boeve-de Pauw J, and Van Petegem P (2019). Students' engagement in different STEM learning environments: Integrated STEM education as promising practice? International Journal of Science Education, 41(10): 1387-1407.
 - https://doi.org/10.1080/09500693.2019.1607983
- Wang C, Shen J, and Chao J (2022). Integrating computational thinking in STEM education: A literature review. International Journal of Science and Mathematics Education, 20(8): 1949-1972. https://doi.org/10.1007/s10763-021-10227-5
- Yang D and Baldwin SJ (2020). Using technology to support student learning in an integrated STEM learning environment. International Journal of Technology in Education and Science, 4(1): 1-11. https://doi.org/10.46328/ijtes.v4i1.22